

# 22-23 Climate Survey for Parents/Guardians

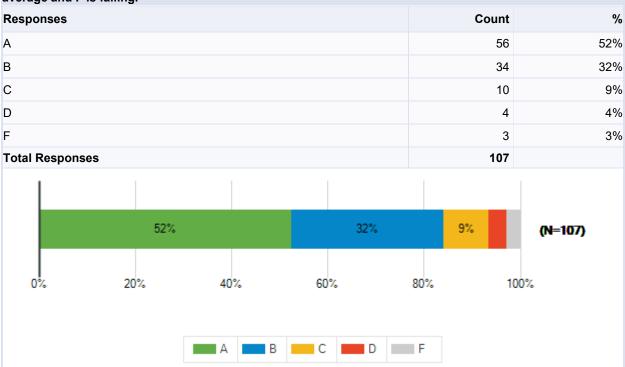
Survey Results

### **Frost Elementary**

Lamar Consolidated ISD February 1 - 22, 2023



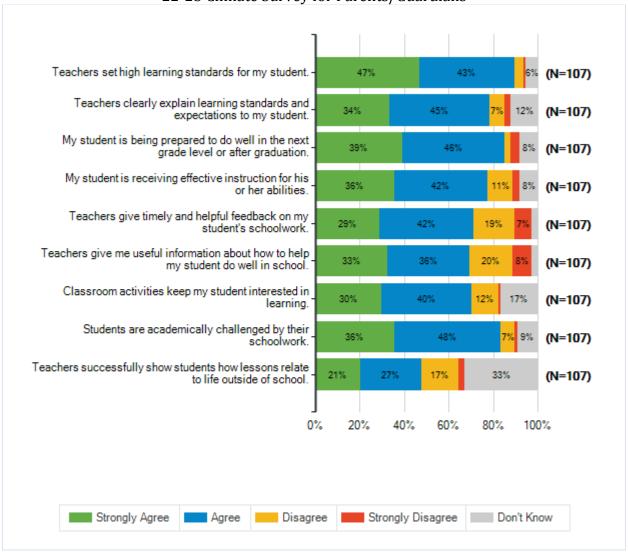
Students receive grades of A, B, C, D or F to report the quality of their work. What grade would you give the overall quality of the education at your student's school? On this scale, A represents outstanding, C is average and F is failing.



#### How strongly do you agree or disagree with each of the following statements?

Below are statements about the quality of education your student receives at this school. As you respond, please think about your experiences this school year.

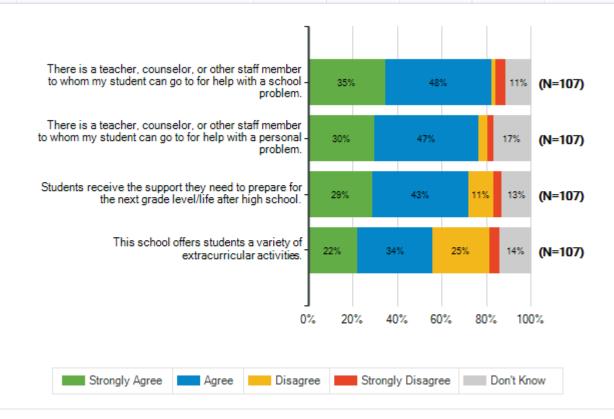
		Strongly Agree	Agree	Disagree	Strongly Disagree	Don't Know	Total Responses
	Teachers set high learning	50	46	4	1	6	
(a)	standards for my student.	47%	43%	4%	1%	6%	107
	Teachers clearly explain	36	48	7	3	13	
(b)	learning standards and expectations to my student.	34%	45%	7%	3%	12%	107
	My student is being prepared	42	49	3	4	9	
(c)	to do well in the next grade level or after graduation.	39%	46%	3%	4%	8%	107
	My student is receiving	38	45	12	3	9	107
(d)	effective instruction for his or her abilities.	36%	42%	11%	3%	8%	
	Teachers give timely and	31	45	20	8	3	
(e)	helpful feedback on my student's schoolwork.	29%	42%	19%	7%	3%	107
	Teachers give me useful	35	39	21	9	3	
(f)	information about how to help my student do well in school.	33%	36%	20%	8%	3%	107
	01	32	43	13	1	18	
(g)	Classroom activities keep my student interested in learning.	30%	40%	12%	1%	17%	107
	Students are academically	38	51	7	1	10	
(h)	challenged by their schoolwork.	36%	48%	7%	1%	9%	107
	Teachers successfully show	22	29	18	3	35	
(i)	students how lessons relate to life outside of school.	21%	27%	17%	3%	33%	107



#### How strongly do you agree or disagree with each of the following statements?

Below are statements about the support students receive at school. As you respond, please think about your experiences this school year.

		Strongly Agree	Agree	Disagree	Strongly Disagree	Don't Know	Total Responses
	There is a teacher, counselor, or other staff member to	37	51	2	5	12	
(a)	<ul><li>(a) whom my student can go to for help with a school problem.</li></ul>	35%	48%	2%	5%	11%	107
	There is a teacher, counselor, or other staff member to	32	50	4	3	18	
(b)	whom my student can go to for help with a personal problem.	30%	47%	4%	3%	17%	107
	they need to prepare for the	31	46	12	4	14	
(c)	next grade level/life after high school.	29%	43%	11%	4%	13%	107
	This school offers students a	24	36	27	5	15	
(d)	variety of extracurricular activities.	22%	34%	25%	5%	14%	107

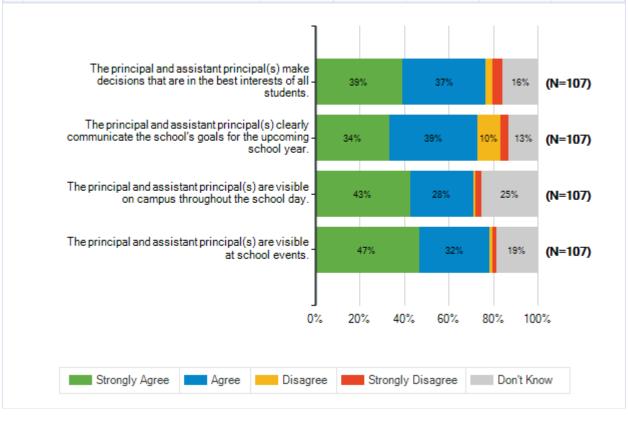


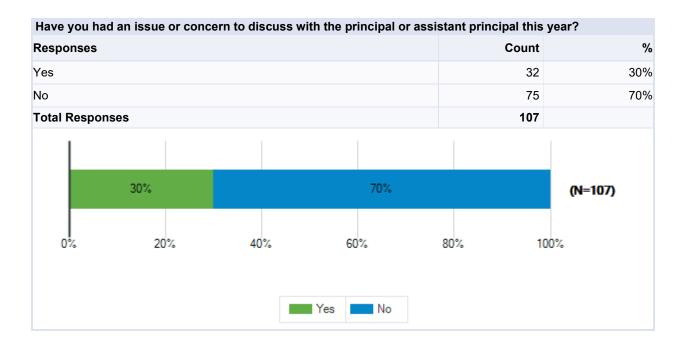
#### How strongly do you agree or disagree with each of the following statements? Below are statements about the support students receive at school. As you respond, please think about your experiences this school year. **Strongly** Strongly Total Agree Disagree **Don't Know** Disagree Responses **Agree** 49 3 6 31 18 My student receives support (a) that addresses his or her 107 29% 46% 17% 3% 6% individual needs. 3 35 57 4 (b) My student's teacher(s) is/are available when needed. 107 33% 7% 3% 4% 53% 2 My student is able to 36 50 14 5 (c) complete all of his/her assignments in a timely 107 34% 2% 5% 47% 13% manner. My student receives support that addresses his or her 29% 46% (N=107)individual needs. My student's teacher(s) is/are available when needed. -33% 53% (N=107)My student is able to complete all of his/her 34% 47% (N=107)assignments in a timely manner. 0% 20% 40% 60% 80% 100% Strongly Disagree Strongly Agree Agree Disagree Don't Know

#### How strongly do you agree or disagree with each of the following statements?

Below are statements related to the principal and assistant principals. As you respond, please think about your experiences this school year.

		Strongly Agree	Agree	Disagree	Strongly Disagree	Don't Know	Total Responses
	The principal and assistant principal(s) make decisions that are in the best interests of all students.	42	40	3	5	17	
(a)		39%	37%	3%	5%	16%	107
4.5	The principal and assistant principal(s) clearly	36	42	11	4	14	407
(b)	communicate the school's goals for the upcoming school year.	34%	39%	10%	4%	13%	107
	The principal and assistant principal(s) are visible on	46	30	1	3	27	
(c)	campus throughout the school day.	43%	28%	1%	3%	25%	107
	The principal and assistant	50	34	1	2	20	
(d)	principal(s) are visible at school events.	47%	32%	1%	2%	19%	107



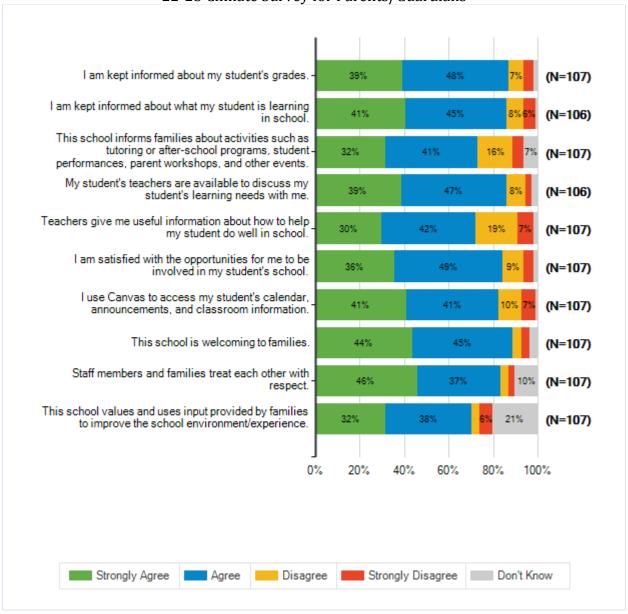


		r concern to	discuss wit	h a school ad	ministrator		
		Strongly Agree	Agree	Disagree	Strongly Disagree	Don't Know	Total Responses
	h	14	15	1	2	0	
a)	he or she was available to talk to you.	44%	47%	3%	6%	0%	32
	he or she was courteous	16	10	3	3	0	
b)	and listened to your concerns.	50%	31%	9%	9%	0%	32
	he or she responded to	16	10	3	3	0	
c)	your concerns in a professional manner.	50%	31%	9%	9%	0%	32
		14	9	1	7	1	
d)	he or she resolved your concerns.	44%	28%	3%	22%	3%	32
	he or she wa	as available to	o talk to you	44%	47%	8% (	N=32)
	he or she wa	as available to	o talk to you	44%	47%	6% (	N=32)
	he or she was court			44% 50%	47% 31%		N=32) N=32)
	he or she was court	eous and list	ened to your concerns.	50%	31%	9% 9% (	N=32)
		deous and list	ened to your concerns.			9% 9% (	
	he or she was court he or she respon	deous and list	ened to your concerns. oncerns in a onal manner.	50%	31%	9% 9% ( 9% 9% (	N=32)
	he or she was court he or she respon	ded to your corprofession	ened to your concerns. oncerns in a onal manner.	50%	31%	9% 9% ( 9% 9% (	N=32) N=32)
	he or she was court he or she respon	ded to your corprofession	oncerns in a onal manner.	50% 50% 44%	31% 31% 28%	9% 9% ( 9% 9% (	N=32) N=32) N=32)
	he or she was court he or she respon	ded to your corprofession	ened to your concerns. oncerns in a onal manner.	50% 50% 44%	31%	9% 9% ( 9% 9% (	N=32) N=32) N=32)

#### How strongly do you agree or disagree with each of the following statements?

Below are statements about the relationship between you and your student's school. As you respond, please think about your experiences this school year.

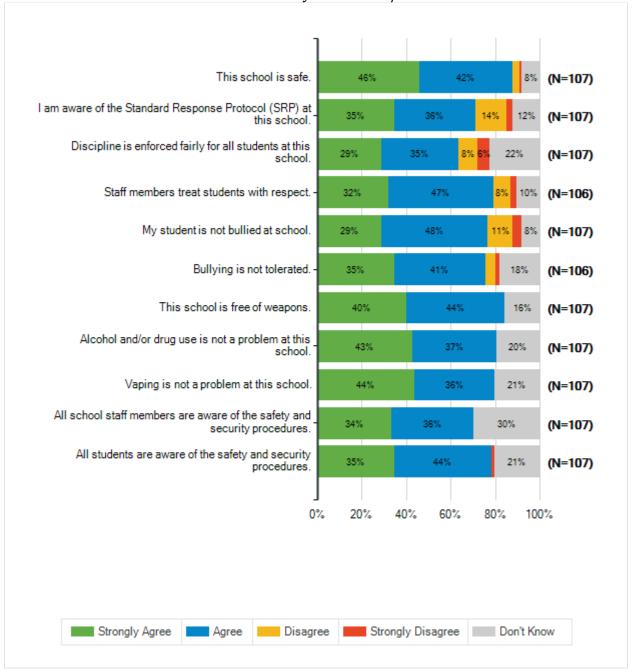
		Strongly Agree	Agree	Disagree	Strongly Disagree	Don't Know	Total Responses
	I am kept informed about my	42	51	7	5	2	
(a)	student's grades.	39%	48%	7%	5%	2%	107
<i>(</i> 1.)	I am kept informed about ) what my student is learning in school.	43	48	8	6	1	100
(D)		41%	45%	8%	6%	1%	106
	This school informs families about activities such as tutoring or after-school programs, student	34	44	17	5	7	
(c)	programs, student performances, parent workshops, and other events.	32%	41%	16%	5%	7%	107
	My student's teachers are available to discuss my	41	50	9	3	3	106
(d)	student's learning needs with me.	39%	47%	8%	3%	3%	
	Teachers give me useful	32	45	20	8	2	
(e)	information about how to help my student do well in school.	30%	42%	19%	7%	2%	107
	I am satisfied with the	38	52	10	5	2	
(f)	opportunities for me to be involved in my student's school.	36%	49%	9%	5%	2%	107
	I use Canvas to access my student's calendar,	44	44	11	7	1	
(g)	announcements, and classroom information.	41%	41%	10%	7%	1%	107
	This school is welcoming to	47	48	4	4	4	
(h)	families.	44%	45%	4%	4%	4%	107
	Chaff was make any and faurally a	49	40	4	3	11	
(i)	Staff members and families treat each other with respect.	46%	37%	4%	3%	10%	107
	This school values and uses input provided by families to	34	41	4	6	22	
(j)	improve the school environment/experience.	32%	38%	4%	6%	21%	107



#### How strongly do you agree or disagree with each of the following statements?

Below are statements related to safety and behavior. As you respond, please think about your experiences this school year.

this	s school year.						
		Strongly Agree	Agree	Disagree	Strongly Disagree	Don't Know	Total Responses
		49	45	3	1	9	
(a)	This school is safe.	46%	42%	3%	1%	8%	107
	I am aware of the Standard	37	39	15	3	13	
(b)	Response Protocol (SRP) at this school.	35%	36%	14%	3%	12%	107
	Disciplination of the design of the state of	31	37	9	6	24	
(c)	Discipline is enforced fairly for all students at this school.	29%	35%	8%	6%	22%	107
	Staff mambara traat atudanta	34	50	8	3	11	
(d)	Staff members treat students with respect.	32%	47%	8%	3%	10%	106
	Maria de la capita del capita del la capita de la capita de la capita de la capita	31	51	12	4	9	
(e)	My student is not bullied at school.	29%	48%	11%	4%	8%	107
		37	43	5	2	19	
(f)	Bullying is not tolerated.	35%	41%	5%	2%	18%	106
	This school is free of	43	47	0	0	17	
(g)	weapons.	40%	44%	0%	0%	16%	107
	Alcohol and/or drug use is not	46	40	0	0	21	
(h)	a problem at this school.	43%	37%	0%	0%	20%	107
	Vaping is not a problem at	47	38	0	0	22	
(i)	this school.	44%	36%	0%	0%	21%	107
	All school staff members are	36	39	0	0	32	
(j)	aware of the safety and security procedures.	34%	36%	0%	0%	30%	107
	All students are aware of the	37	47	0	1	22	
(k)	safety and security procedures.	35%	44%	0%	1%	21%	107

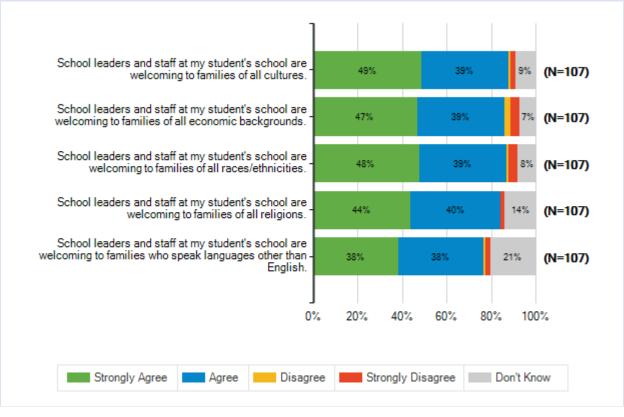


#### How strongly do you agree or disagree with each of the following statements? Below are statements related to how the school is managed. As you respond, please think about your experiences this school year. **Strongly** Strongly Total Agree Disagree **Don't Know** Responses Disagree **Agree** 52 46 5 0 107 (a) My student's school is clean. 49% 43% 4% 0% 5% 2 9 46 49 (b) My student has the resources needed for classes. 107 43% 1% 2% 8% 46% My student's school is well-53 48 3 0 3 maintained, with working air (c) conditioning and heat, 107 45% 3% 0% 3% 50% adequate lighting, and wellkept grounds. My student's school is clean. 49% 43% (N=107)My student has the resources needed for classes. 43% 46% (N=107)My student's school is well-maintained, with working air conditioning and heat, adequate lighting, and-50% 45% (N=107)well-kept grounds. 0% 20% 40% 60% 80% 100% Strongly Disagree Strongly Agree Agree Disagree Don't Know

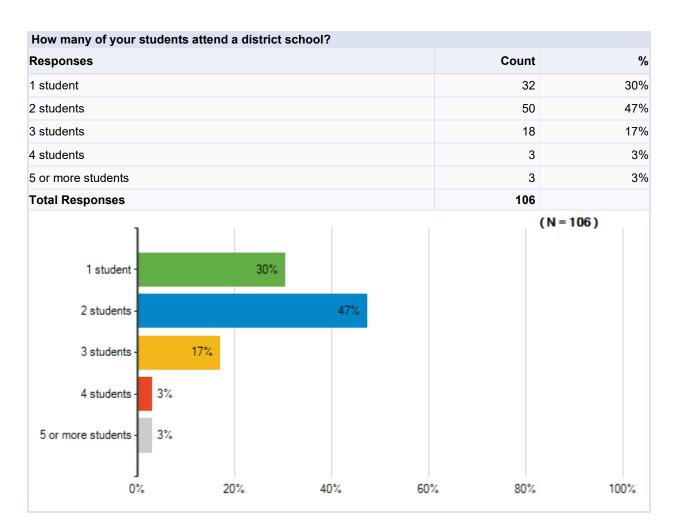
Culture and ClimateThinking about Frost Elementary , how strongly do you agree or disagree with each of the following statements?

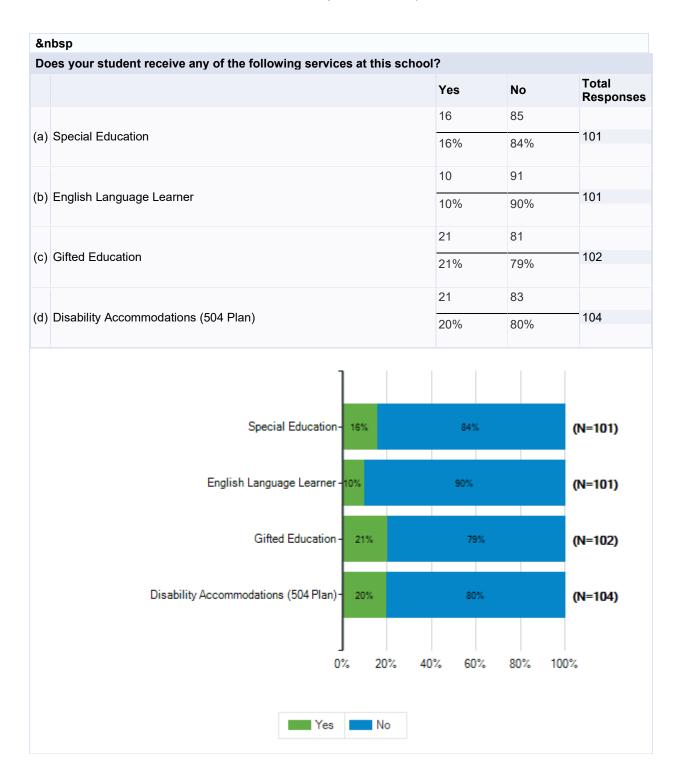
Culture and ClimateThinking about Frost Elementary , how strongly do you agree or disagree with each of the following statements?

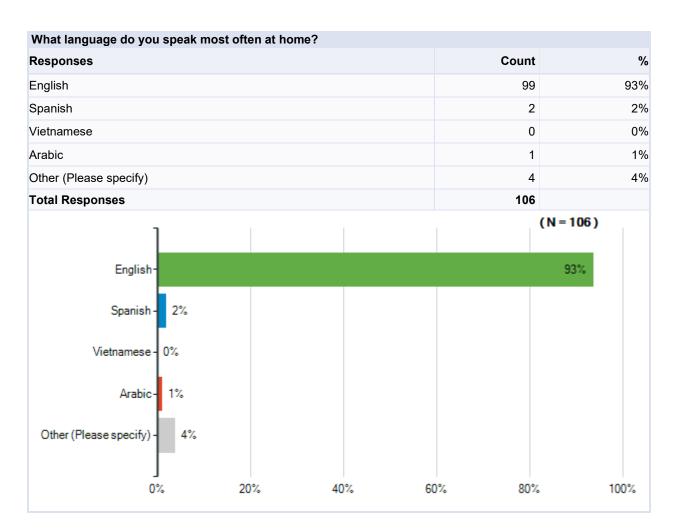
		Strongly Agree	Agree	Disagree	Strongly Disagree	Don't Know	Total Responses
	School leaders and staff at my student's school are	52	42	1	2	10	
(a)	welcoming to families of all cultures.	49%	39%	1%	2%	9%	107
	School leaders and staff at my student's school are	50	42	3	4	8	
(b)	welcoming to families of all economic backgrounds.	47%	39%	3%	4%	7%	107
	School leaders and staff at my student's school are	51	42	1	4	9	
(c)	welcoming to families of all races/ethnicities.	48%	39%	1%	4%	8%	107
	School leaders and staff at my student's school are	47	43	0	2	15	
(d)	welcoming to families of all religions.	44%	40%	0%	2%	14%	107
	School leaders and staff at my student's school are	41	41	1	2	22	
(e)	welcoming to families who speak languages other than English.	38%	38%	1%	2%	21%	107



Responses			Count	%
Pre-Kindergarten			5	5%
Kindergarten			11	10%
Grade 1			11	10%
Grade 2			22	21%
Grade 3			16	15%
Grade 4			20	19%
Grade 5			21	20%
Grade 6			0	0%
Grade 7			0	0%
Grade 8			0	0%
Grade 9			0	0%
Grade 10			0	0%
Grade 11			0	0%
Grade 12			0	0%
Total Responses			106	
Pre-Kindergarten - 5% Kindergarten - 10% Grade 1 - 10% Grade 2 - 21% Grade 3 - 15% Grade 4 - 19% Grade 5 - 20% Grade 6 - 0% Grade 7 - 0% Grade 8 - 0% Grade 9 - 0% Grade 10 - 0% Grade 11 - 0%			( N =	106)
Grade 12 - 0% 0% 20	40%	60%	80%	100%







Responses				Count	%
Mail				15	14%
Email				95	90%
Telephone				67	63%
Website				17	16%
Notices brought home by student				45	42%
In-person meetings				38	36%
Other (Please specify)				1	1%
Total Unique Responses				106	
Total Responses				278	
Mail - Email -	14%			90%	
Telephone -			63%		
Website-	16%				
Notices brought home by student-		42%			
In-person meetings	:	36%			
Other (Please specify)					
0%	20%	40%	60%	80%	100%

**Note:** Multiple answers per participant possible. Percentages added may exceed 100 since a participant may select more than one answer for this question.

How did you learn about this survey?					
Responses			Cou	unt	9
Email				98	92%
District All-Call system (Skylert)				0	0%
District website				1	19
Facebook				0	0%
Twitter				0	0%
Notice brought home by student				6	6%
From another parent				1	1%
From a District employee				0	0%
Local news media (TV, radio, newspaper, website)	ı			0	0%
Other (Please specify)				0	0%
Total Responses			1	06	
	1			(N = 10	06)
Email -				92	2%
District All-Call system (Skylert)-	0%				
District website-	1%				
Facebook-	0%				
Twitter-	- 0%				
Notice brought home by student-	6%				
From another parent-	- 1%				
From a District employee-	0%				
Local news media (TV, radio, newspaper, website)	0%				
	1				
Other (Please specify)	10%				